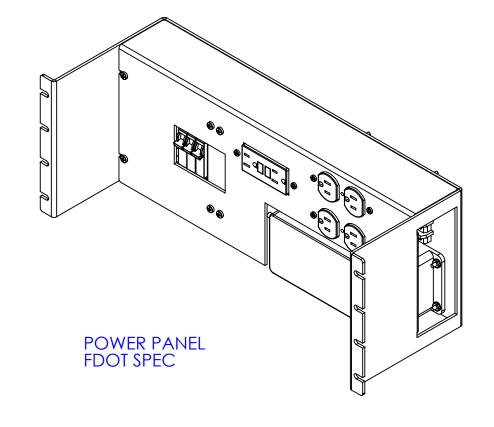
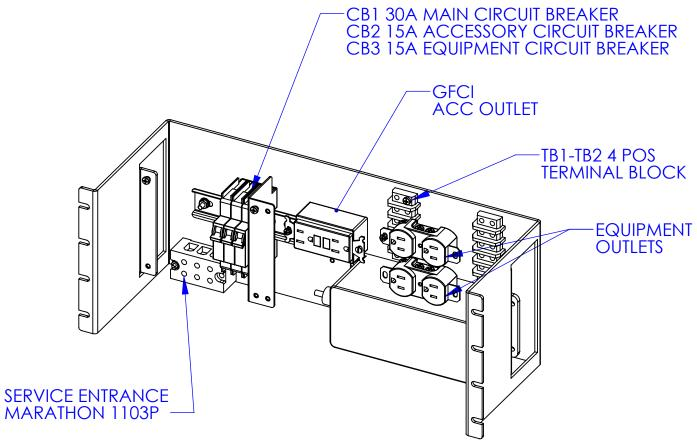


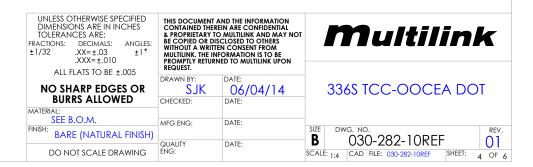
			030-282-10REF			
REV.	ECN #	DESCRIPTION OF CHANGE	DATE	BY	MFG ENG	
01	N/A	INITIAL RELEASE	06/04/14	SJK		





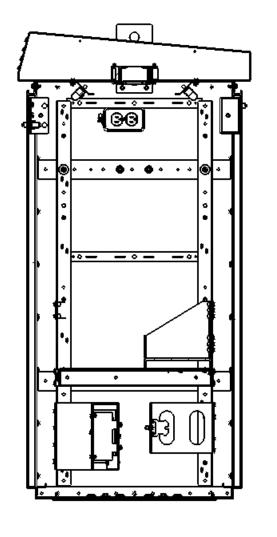
(CLEAR PANEL HIDDEN FOR CLARITY)

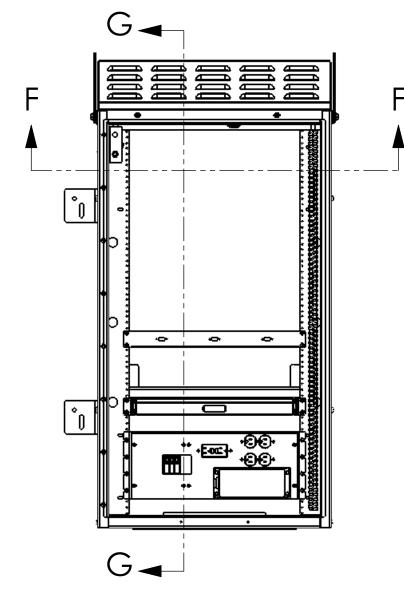
(2) GREEN, (2) WHITE 6mm
DIN MOUNTED TERMINAL BLOCKS,
UL RECOGNIZED, 22-12 AWG, 25A





SECTION F-F SCALE 1:10





OMEGA THERMOSTAT

2 X 100 CFM
THERMOSTAT
CONTROLLED

FAN GUARDS

SECTION G-G SCALE 1:10

NOTE:

• FANS ARE MOUNTED ON A PLATE WHICH SEALS THE ROOF COMPARTMENT ABOVE IT FROMTHE CABINET.

UNLESS OTHERWISE SPECIFIED DIMENSIONS ARE IN INCHES TOLERANCES ARE: FRACTIONS: DECIMALS: ANGLES: ±1/32 .XX=±.03 ±1° .XXX=±.010	THIS DOCUMENT AND THE INFORMATION CONTAINED THEREIN ARE CONFIDENTIAL & PROPRIETARY TO MULTILINK AND MAY NOT BE COPIED OR DISCLOSED TO OTHERS WITHOUT A WRITTEN CONSENT FROM MULTILINK. THE INFORMATION IS TO BE PROMPTLY RETURNED TO MULTILINK UPON		Multilink		
ALL FLATS TO BE ±.005 NO SHARP EDGES OR	DRAWN BY:	DATE: 06/04/14	336S TCC-OOCEA DOT		
BURRS ALLOWED	CHECKED:	DATE:	000010000001, (201		
MATERIAL: SEE B.O.M.		2.175			
FINISH: BARE (NATURAL FINISH)	MFG ENG:	DATE:		EV.	
DO NOT SCALE DRAWING	QUALITY ENG:	DATE:	B 030-282-10REF 0 SCALE: 1:6 CAD FILE: 030-282-10REF SHEET: 5 O		

